

An Introduction to PSyclone

Rupert Ford, **Andrew Porter**, Sergi Siso, STFC Hartree Centre Iva Kavcic, Chris Maynard, UK Met Office Joerg Henrichs, Australian Bureau of Meteorology

ESIWACE2 Summer School, 24th August 2020







Overview

- 1. Motivation
- 2. PSyclone
 - a. What it is and what it does
 - b. Modes of Operation
 - c. Levels of Abstraction
- 3. The LFRic Domain
- 4. The NEMO Domain
- 5. Other Features





Motivation

See previous talk on DSLs but essentially:

- 3P's : Performance, Portability and Productivity
 - Maintainable high performance software
 - Single-source science code
 - Performance portability
- Complex parallel code + Complex parallel architectures + Complex compilers = Complex optimisation space => unlikely to be a single solution
- Single-source optimised code is unlikely to be possible
- So ... separate science specification/code from code optimisation







- A domain-specific compiler for embedded DSL(s)
 - Configurable: FD/FV NEMO, GOcean, FE LFRic
 - Currently Fortran -> Fortran/OpenCL
 - Supports distributed- and shared-memory parallelism
 - Supports code generation and code transformation
- A tool for use by HPC experts
 - Hard to beat a human (debatable)
 - Work round limitations/bugs
 - Optimisations encoded as a 'recipe' rather than baked into the scientific source code
 - Different recipes for different computer architectures
 - Enables scriptable, whole-code optimisation

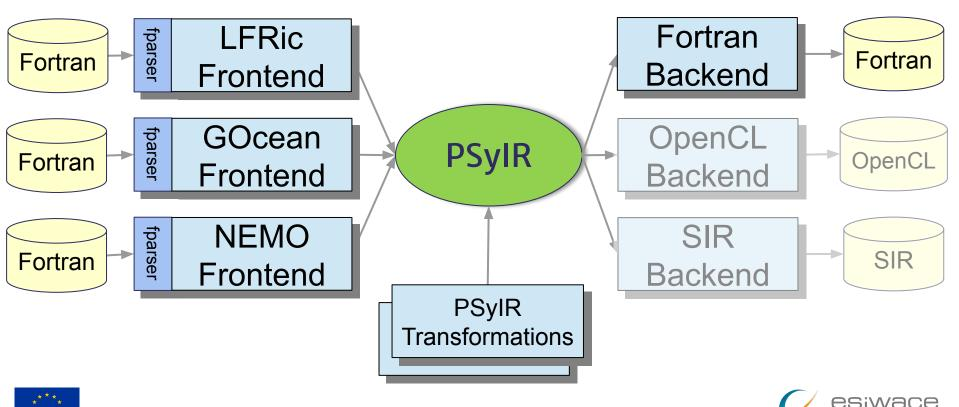
PSyclone 1.9.0 BSD 3-clause https://github.com/stfc/PSyclone https://psyclone.readthedocs.io > pip install psyclone







Basic Structure





AND CLIMATE IN EUROPE

Fparser

- Pure Python Fortran parser
- Supports Fortran 2003 + some 2008
- Open source BSD3 licence
- Developed on GitHub
- Can fully parse UM, LFRic and NEMO source
- Work-in-progress to parse IFS source
- Used by PSyclone, Stylist, Loki

https://github.com/stfc/fparser
https://fparser.readthedocs.io/
> pip install fparser

```
PROGRAM copy stencil
   IMPLICIT NONE
  INTEGER, PARAMETER :: n = 10, np1 = 11
  INTEGER :: i, j, k
  REAL, DIMENSION(np1, n, n) :: out, in
  DO k = 1, n
     DO j = 1, n
       DO i = 1, n
          out(i, j, k) = in(i + 1, j, k)
child type = <class 'fparser.two.Fortran2003.Execution Part'>
 child type = <class 'fparser.two.Fortran2003.Block Nonlabel Do Construct'>
   child type = <class 'fparser.two.Fortran2003.Nonlabel Do Stmt'>
     child type = <class 'str'> 'D0'
     child type = <class 'fparser.two.Fortran2003.Loop Control'>
       child type = <class 'NoneType'>
       child type = <class 'tuple'>
       child type = <class 'NoneType'>
   child type = <class 'fparser.two.Fortran2003.Block Nonlabel Do Construct'>
     child type = <class 'fparser.two.Fortran2003.Nonlabel Do Stmt'>
       child type = <class 'str'> 'DO'
       child type = <class 'fparser.two.Fortran2003.Loop Control'>
         child type = <class 'NoneType'>
         child type = <class 'tuple'>
         child type = <class 'NoneType'>
     child type = <class 'fparser.two.Fortran2003.Block Nonlabel Do Construct'>
       child type = <class 'fparser.two.Fortran2003.Nonlabel Do Stmt'>
         child type = <class 'str'> 'DO'
```





PSyclone: Two Modes of Operation

Revolution

Process code written in a DSL

Currently two Domains supported:

- LFRic Mixed finite elements, mesh unstructured in horizontal, structured in vertical, embedded in Fortran
- GOcean DSL for 2D, finite difference, stretched, structured grid, embedded in Fortran

Evolution

Process existing code that follows strict coding conventions

Recognise certain code structures and construct higher-level Internal Representation

Transformations applied to this IR

In development for NEMO (plus associated models, e.g. SI3, MEDUSA). Also applied to ROMS.





Levels of Abstraction







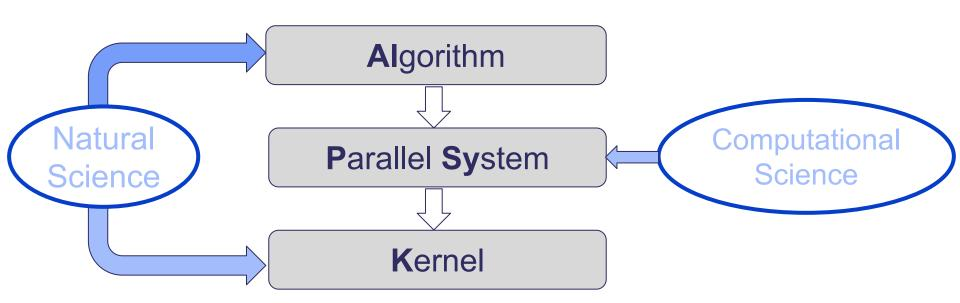
The LFRic Domain

(Revolution)



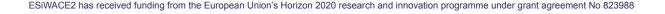


LFRic: Separation of Concerns



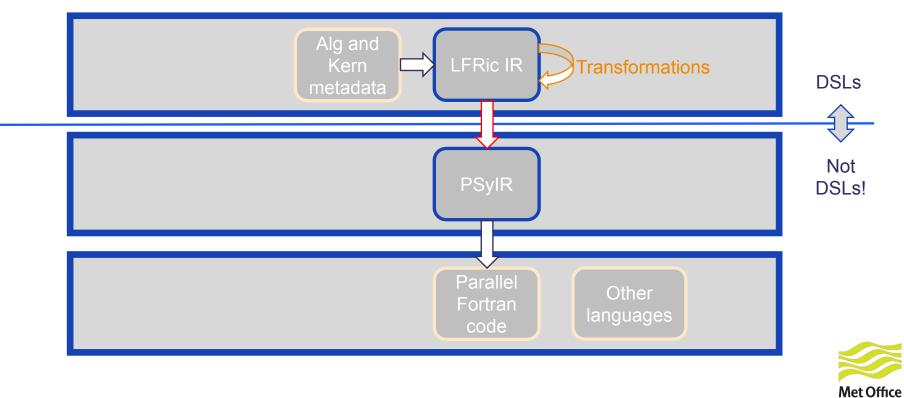
PSyKAI : Separate the Natural Science from the Computational Science (performance)



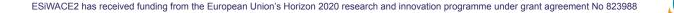




LFRic DSL PSy Layer





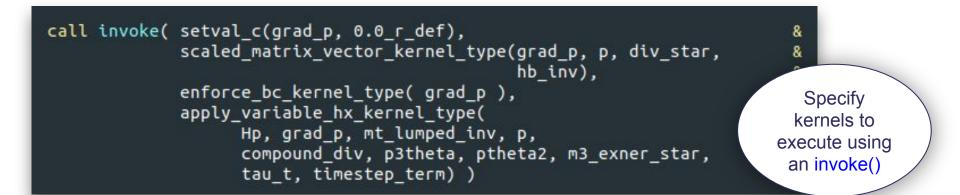




LFRic DSL: Algorithm Layer Example

type(field_type) :: hb_inv
type(field_type), private :: grad_p

Logically-global field objects








LFRic DSL: Kernel Metadata Example

```
type, public, extends(kernel type) :: apply variable hx kernel type
  private
  type(arg_type) :: meta_args(10) = (/
                                                                      &
       arg type(GH FIELD, GH WRITE, W3),
                                                                      &
       arg_type(GH_FIELD, GH_READ, W2),
                                                                      &
       arg_type(GH_FIELD, GH_READ, ANY_SPACE_1),
                                                                      &
       arg type(GH FIELD, GH READ, W3),
                                                                      &
       arg type(GH OPERATOR, GH READ, W3, W2),
                                                                      &
       arg type(GH OPERATOR, GH READ, W3, ANY SPACE 1),
                                                                      &
       arg type(GH OPERATOR, GH READ, ANY SPACE 1, W2),
                                                                      &
       arg type(GH OPERATOR, GH READ, W3, W3),
                                                                      &
       arg_type(GH_REAL, GH_READ),
                                                                      &
       arg type(GH REAL, GH READ)
                                                                      &
  integer :: iterates over = CELLS
contains
  procedure, nopass :: apply variable hx code
end type
```





LFRic DSL: Vanilla PSy-layer Code

```
DO df=1, undf aspc1 grad p
        grad p proxy%data(df) = 0.0 r def
      END DO
      D0 cell=1,grad p proxy%vspace%get ncell()
        CALL scaled matrix vector code(nlayers, grad p proxy%data, p proxy%data, div
 star proxy%data, hb inv proxy%data, ndf aspc1 grad p, undf aspc1 grad p, map aspc1
grad p(:,cell), ndf_aspc2_p, undf_aspc2_p, map_aspc2_p(:,cell), ndf_w3, undf_w3, map
 w3(:,cell))
      END DO
      D0 cell=1,grad p proxy%vspace%get ncell()
         CALL enforce bc code(nlayers, grad p proxy%data, ndf aspc1 grad p, undf aspc1
1 grad_p, map_aspc1_grad_p(:,cell), boundary_dofs_grad_p)
       END DO
```





LFRic Transformation Example

(psyclone/examples/lfric/eg3)

Consider a simpler example where an **invoke()** contains a single, user-supplied kernel. Algorithm code:

<pre>type(field_type), intent(inout) type(field_type), intent(in) type(mesh_type), intent(in) type(field_type), intent(in)</pre>	:: lhs :: rhs :: mesh :: chi(3)
<pre>integer(i_def), type(quadrature_type), optional,</pre>	<pre>intent(in) :: solver_type intent(in) :: qr</pre>

call invoke(w3_solver_kernel_type(lhs, rhs, chi, ascalar, qr))





LFRic Transformation Example

Corresponding PSyIR representation:

InvokeSchedule[invoke='invoke_0_w3_solver_kernel_type', dm=False]
 0: Loop[type='', field_space='w3', it_space='cells', upper_bound='ncells']
 Literal[value:'NOT_INITIALISED', Scalar<INTEGER, UNDEFINED>]
 Literal[value:'NOT_INITIALISED', Scalar<INTEGER, UNDEFINED>]
 Literal[value:'1', Scalar<INTEGER, UNDEFINED>]
 Schedule[]
 0: CodedKern solver_w3_code(lhs,rhs,chi,ascalar) [module_inline=False]





Transformation script:

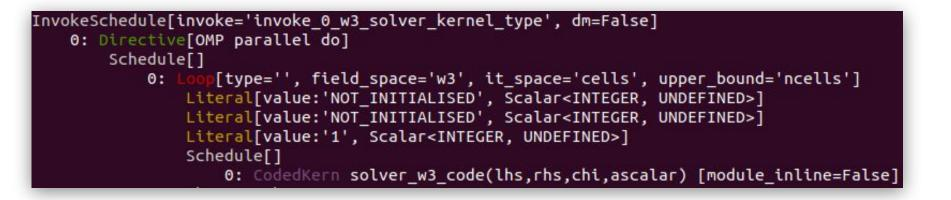
```
def trans(psy):
    ''' PSyclone transformation script for the dynamo0p3 api to apply
    colouring and OpenMP generically.''
    ctrans = Dynamo0p3ColourTrans()
    otrans = DynamoOMPParallelLoopTrans()
    # Loop over all of the Invokes in the PSy object
    for invoke in psy.invokes.invoke list:
        schedule = invoke.schedule
       # Colour all of the loops over cells unless they are on
        # discontinuous spaces
        cschedule = schedule
        for child in schedule.children:
            if isinstance(child, Loop) \
               and child.field_space.orig_name \
               not in FunctionSpace.VALID_DISCONTINUOUS_NAMES \
               and child.iteration space == "cells":
                cschedule, = ctrans.apply(child)
        # Then apply OpenMP to each of the colour loops
        schedule = cschedule
        for child in schedule.children:
            if isinstance(child, Loop):
                if child.loop type == "colours":
                    schedule, = otrans.apply(child.loop body[0])
                else:
                    schedule, _ = otrans.apply(child)
```



ESiWACE2 has received funding from

LFRic Transformation Example

Transformed PSyIR representation:







LFRic Transformation Example

Generated Fortran (PSy layer):

Transformed Algorithm code:

CALL invoke_0_w3_solver_kernel_type(lhs, rhs, chi, ascalar, qr)





The NEMO Domain

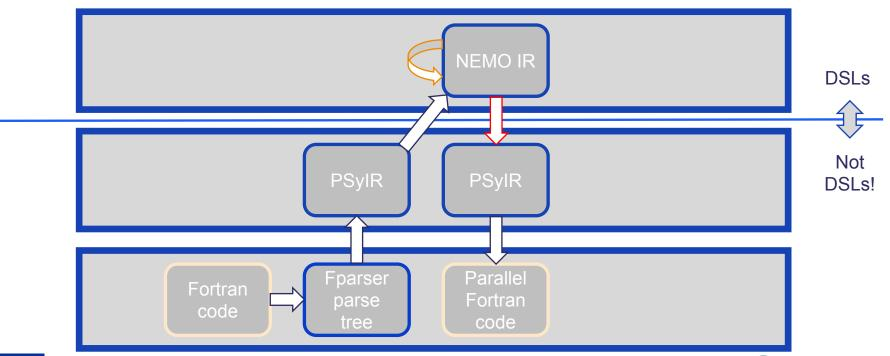
(Evolution)





NEMO DSL

Construct high-level representation of existing source code:





ESiWACE2 has received funding from the European Union's Horizon 2020 research and innovation programme under grant agreement No 823988



NEMO Transformation Example

(psyclone/examples/nemo/eg2)

Original code (tral_ldf_iso routine):

```
DO jn = 1, kjpt
                                                                       tracer loop
           !! I - masked horizontal derivative
        bug.... why (x,:,:)? (1,jpj,:) and (jpi,1,:) should be sufficient....
          zdit (1,:,:) = 0._wp ; zdit (jpi,:,:) = 0._wp
zdjt (1,:,:) = 0._wp ; zdjt (jpi,:,:) = 0._wp
           !!end
           ! Horizontal tracer gradient
          DO jk = 1, jpkm1
              DO jj = 1, jpjm1
                 DO ji = 1, jpim1 ! vector opt.
                    zdit(ji,jj,jk) = ( ptb(ji+1,jj ,jk,jn) - ptb(ji,jj,jk,jn) ) * umask(ji,jj,jk)
                    zdjt(ji,jj,jk) = ( ptb(ji ,jj+1,jk,jn) - ptb(ji,jj,jk,jn) ) * vmask(ji,jj,jk)
                 END DO
              END DO
          END DO
           IF( ln zps ) THEN ! botton and surface ocean correction of the horizontal gradient
ESiWACE2 h
              DO jj = 1, jpjm1
                                             ! bottom correction (partial bottom cell)
```

PSyIR constructed by PSyclone:

```
LILEI di Value. V., Scalai «KEAL, WP. «Scalai «INTEGER, UNDEFINED», UNTESOLVEU»»
       [type='levels', field space='None', it space='None']
4:
    Literal[value:'1', Scalar<INTEGER, UNDEFINED>]
    Reference[name:'jpkm1']
    Literal[value:'1', Scalar<INTEGER, UNDEFINED>]
    Schedule[]
               [type='lat', field_space='None', it_space='None']
        0:
            Literal[value:'1', Scalar<INTEGER, UNDEFINED>]
            Reference[name:'jpjm1']
            Literal[value:'1', Scalar<INTEGER, UNDEFINED>]
            Schedule[]
                       [type='lon', field_space='None', it_space='None']
                0:
                    Literal[value:'1', Scalar<INTEGER, UNDEFINED>]
                    Reference[name:'fs jpim1']
                    Literal[value:'1', Scalar<INTEGER, UNDEFINED>]
                    Schedule[]
                        0: InlinedKern[]
                            Schedule[]
                                0: Assignment[]
                                    ArrayReference[name:'zdit']
                                        Reference[name:'ji']
                                        Reference[name:'jj']
                                        Reference[name:'jk']
                                     BinaryOperation[operator:'MUL']
```





NEMO Transformation Script

def trans(psy):

''' Transform a specific Schedule by making all loops over levels OpenMP parallel.

:returns: the transformed PSy object
:rtype: :py:class:`psyclone.psyGen.PSy`

111

```
from psyclone.psyGen import TransInfo
from psyclone.nemo import NemoKern
# Get the Schedule of the target routine
sched = psy.invokes.get('tra_ldf_iso').schedule
# Get the transformation we will apply
ompt = TransInfo().get_trans_name('OMPParallelLoopTrans')
# Apply it to each loop over levels containing a kern
for loop in sched.loops():
    kernels = loop.walk(NemoKern)
    if kernels and loop.loop_type == "levels":
        sched, _ = ompt.apply(loop)
# Return the modified psy object
return psy
```

Parallelises all loops over vertical levels using OpenMP



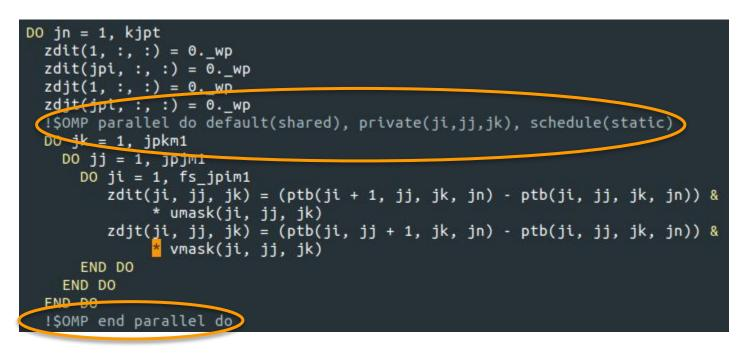
Transformed PSyIR:

```
Literal value: 0. , Scalar<REAL, wp: <Scalar<INTEGER, UNDEFINED>, UNTESOLVED>>
4: Directive[OMP parallel do]
    Schedule[]
              p[type='levels', field_space='None', it_space='None']
        0:
            Literal[value:'1', Scalar<INTEGER, UNDEFINED>]
            Reference[name:'jpkm1']
            Literal[value:'1', Scalar<INTEGER, UNDEFINED>]
            Schedule[]
                       [type='lat', field_space='None', it_space='None']
                0:
                    Literal[value:'1', Scalar<INTEGER, UNDEFINED>]
                    Reference[name:'jpjm1']
                    Literal[value:'1', Scalar<INTEGER, UNDEFINED>]
                    Schedule[]
                               [type='lon', field space='None', it space='None']
                        0:
                            Literal[value:'1', Scalar<INTEGER, UNDEFINED>]
                            Reference[name:'fs jpim1']
                            Literal[value:'1', Scalar<INTEGER, UNDEFINED>]
                            Schedule[]
                                0: InlinedKern[]
                                    Schedule[]
                                        0: Assignment[]
```





Generated Fortran with OpenMP directives added





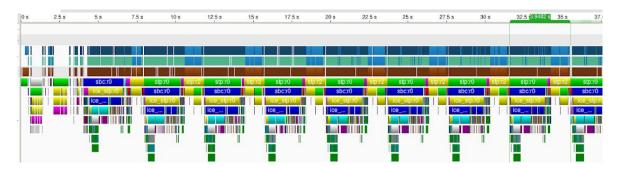


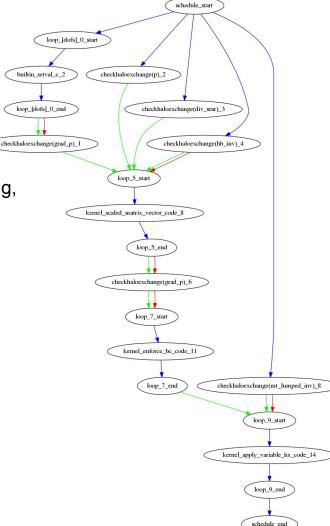
Other Features

Available transformations (loop fusion, OpenMP, OpenACC, OpenCL, asynchronous halo exchanges, redundant computation)

PSyData API - allows calipers to be inserted for e.g. profiling, debugging, validation, kernel (benchmark) extraction, on-line visualisation etc.

DAG view of PSy-layer Schedules







Summary

- PSyclone is a **Domain-Specific Compiler** for use with both DSLs and existing code
- Intended as a tool for use by an HPC expert
- Initially developed in support of the MO LFRic Model (revolution)
- Extended to tackle existing finite difference code (evolution)
- Constructs a PSyclone Internal Representation of supplied code
- User transforms this representation using Python scripts
- Generates Fortran (or OpenCL) for the transformed PSyIR







Thank you

User, Developer and Reference Guides are available:

psyclone[-dev,-ref].readthedocs.io

For more information please contact:

rupert.ford@stfc.ac.uk andrew.porter@stfc.ac.uk







